

TRANSPORTATION DEPARTMENT

2016 BUSINESS PLAN

gwinnett county GOVERNMENT



MOVING FORWARD









TODAY'S AGENDA

- Department Overview (Maintenance, Operations and Capital)
- Using Capital Programming to Maintain Operating Costs
- 2016 Budget
- Future Year Requests
- Opportunities and Challenges

DEPARTMENT OF TRANSPORTATION

Mission

The mission of the Gwinnett County Department of Transportation is to enhance quality of life by facilitating the **mobility** of people and goods **safely** and **efficiently**.

Values

Stewardship: We take our duties of safety and fiscal management to be two of our prime responsibilities.



SIGNAL LOOP



SPEED HUMP



SIGNAL



SCHOOL FLASHER





STRIPING AND SIGNAGE












SIDEWALK - BEFORE



SIDEWALK - AFTER



GUARDRAIL - BEFORE



GUARDRAIL - AFTER





EMERGENCY RESPONSE











PAVEMENT MAINTENANCE











DITCH



SHOULDER



DETAIL MOWING



RURAL MOWING



TRANSIT



AIRPORT



TRAFFIC CONTROL CENTER





Gwinnett County Transit

- Express (Monday Friday AM/PM Peak) 42 buses during daily peak
 - Three (3) routes from park and ride lots to downtown and midtown Atlanta
 - Three (3) GRTA Xpress routes from park and ride lots to downtown and midtown Atlanta
- Local (Monday Saturday) 25 buses during daily peak
 - Five (5) routes primarily serving the western part of the County and connecting Lawrenceville, Duluth, Lilburn and Norcross to MARTA Doraville Station



Gwinnett County Transit

- Paratransit 8 vehicles during daily peak
 - Mandated Americans with Disabilities Act (ADA) complementary service for persons unable to access bus stops or ride independently within ¾ mile of the five local routes
- 1,718,098 total Transit system boardings 2014
 - Local 1,058,935
 - Express 412,821
 - Xpress 219,148
 - Paratransit 27,194



Gwinnett County Airport – Briscoe Field

- 75,197 airport operations (takeoffs/landings 2014)
- 4th busiest airport in Georgia
- Approximately 300 based aircraft





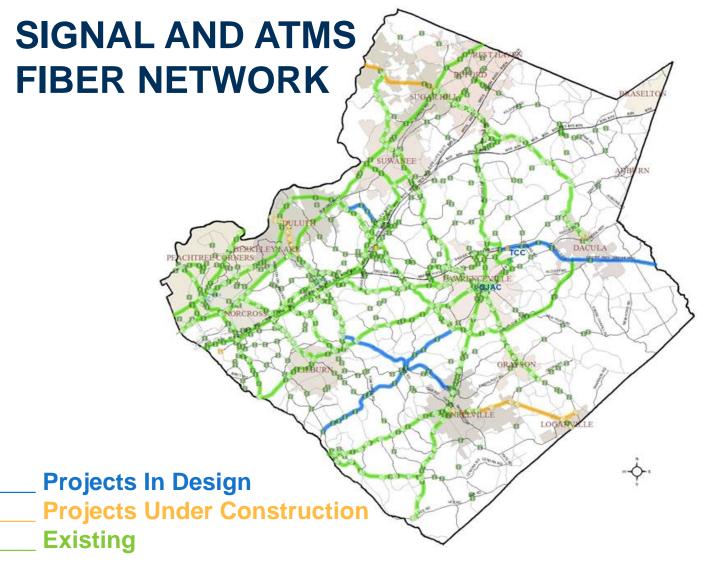
Traffic Control Center

- Staffed for weekday (6:00am 7:00pm), special event, and emergency operations
- Monitor traffic conditions for real-time adjustments
- Coordinate with Public Safety on incident management
- Operate the GCSmartCommute website





















PUBLIC INVOLVEMENT



ENGINEERING



PLANNING



CONSTRUCTION





Public Involvement

- Citizens Project Selection Committee
- Community events
- Public information meetings
- Civic organization presentations
- Homeowners association meetings
- Letters to homeowners
- Press releases
- Website



Comprehensive Transportation Plan

- Contract awarded July 2015
- 18 month process
- Extensive public involvement
- Assessment of current system and future needs



Engineering and Construction

- Project Scoping
- Concept Development
- Cost Estimation
- Design
- Appraisal
- Land Acquisition
- Construction

- Capital Projects Rehabilitation and Resurfacing
- School Safety
- Bridges, Culverts and Transportation Drainage
- Transportation Planning
- Road Safety and Alignment
- Sidewalks and Pedestrian Safety
- Residential Speed Control
- Intersections
- Major Roads
- County City Projects
- Unpaved Roads

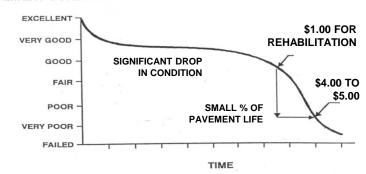




- Resurfacing program preserves existing roadways
- New and replacement bridges designed and built to last 50 years
- Roadway sections that will increase the longevity of the road



PAVEMENT CONDITION RATING











CONTRACT AMOUNTS























DOT 2016 OPERATING ALL FUNDS - \$34,612,467

	2015	2016		
General Fund	\$16,486,993	\$16,624,270		
Street Lighting	\$7,742,625	\$7,666,258		
Speed Hump	\$123,331	\$121,600		
Transit	\$8,751,365	\$9,270,970		
Airport	\$942,444	\$929,369		
	\$34,046,758	\$34,612,467		



2016 Budget Requests

- Three (3) milling machines for Operations and Maintenance
- Shoulder Crew (with new foreman)
- Transit Planner position (new)
- Transit Service Enhancements
- Mowing on select State Routes



Decision Package #1 – \$110,462 Three (3) Road Maintenance Milling Machines



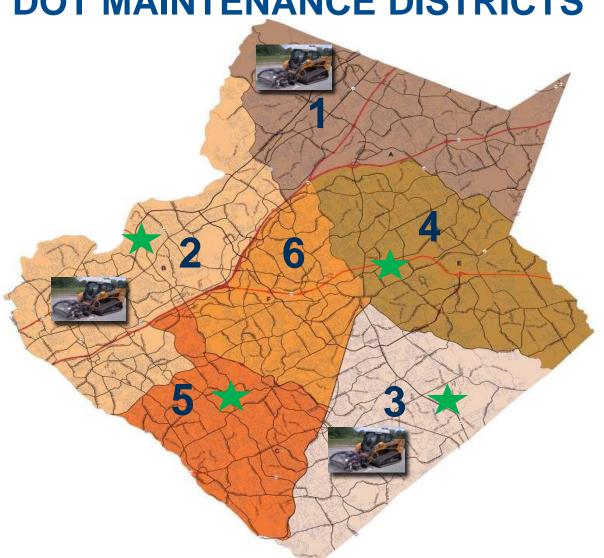








DOT MAINTENANCE DISTRICTS





DOT STAFFING LEVELS

January 2010

August 2015

August 2015

August 2015



Decision Package #2 – \$53,500

- Shoulder Crew
 - Program from 1987 2009
 - Responsibilities
 - Establish paved and dirt shoulders
 - Reestablish shoulders and drainage ditches
 - Crew was disbanded due to budget cuts
 - Requesting Maintenance Foreman position (new)
 - Six (6) Crew members will come from within the other O&M Maintenance Districts
 - Material / asphalt costs are estimated at \$100,000
 - To be funded through SPLOST
 - Crew needed to maintain appropriate levels of support























Decision Package #3 – \$75,286

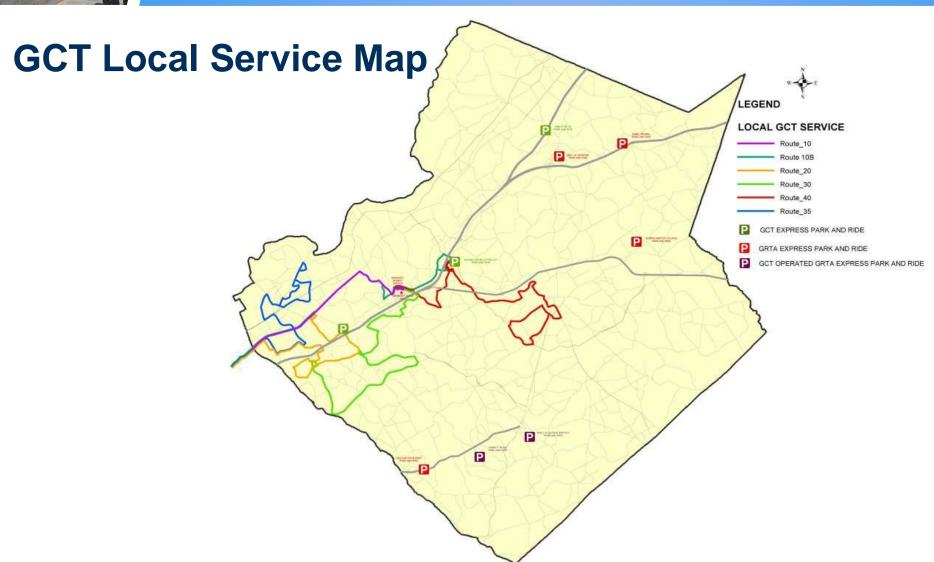
- Transit Planner position (new)
 - Coordinate with transit partner agencies
 - Implement new technologies
 - Manage Federal and State grants
 - Coordinate route adjustments

Transit
Division Director

Transit Operations & Maintenance Coordinator

Transit Planner







Decision Package #4 – \$200,000*

- Transit Service Enhancements
 - Additional express service
 - Additional local and complementary paratransit service
 - New flex service

^{*} Future year budget impacts of \$1,000,000 (2017) and \$1,600,000 (2018)



Decision Package #5 – \$50,000

- Mowing on select State Routes
 - Improves high visibility corridors in Gwinnett
 - GDOT mows twice annually
 - Rough right-of-way mowing with bush hogs
 - County would mow 10 additional times annually
 - Detail mowing would include landscape mowing with sidewalk edging
 - Rural mowing would include shoulder and median mowing



Rural Mowing





Detail Mowing







- Current Costs of two types of mowing (10 per year)
- Urban (finished with edging)
 - \$2,500 per mile per year
 - \$50,000 would mow 20 miles
- Rural (bush hogging)
 - \$1,750 per mile per year
 - \$50,000 would mow 28.5 miles



FUTURE YEAR REQUESTS

Asset Manager approx. \$67,000 - 2017

 Manage and maintain inventory of all infrastructure, vehicles, equipment and property

Additional Road Services funding \$50,000 - 2017

Contracted preventative maintenance of traffic infrastructure



FUTURE YEAR REQUESTS

Traffic Engineer approx. \$94,000 – 2018

 Implement traffic signal timing changes, address citizen requests, review design/equipment submittals and inspect/activate new locations

	2009	2010	2011	2012	2013	2014	2015
Traffic Signals	652	666	675	685	695	701	704
CCTV Cameras	94	111	138	159	186	207	227
Miles of Fiber Optic Cable	148	154	191	193	199	208	228



OPPORTUNITIES AND CHALLENGES

- Attract and retain quality employees
- Maintain aging infrastructure
- Respond to significant weather-related events
- Address safety and mobility needs through SPLOST improvements
- Maintain public trust
- Pursue Federal and State funding
- Deal with regulatory changes/requirements



gwinnettcounty **GOVERNMENT**

TRANSPORTATION DEPARTMENT

QUESTIONS